Specifications SL-5/5X

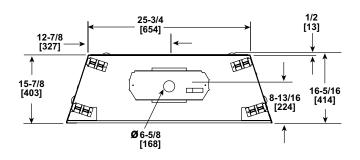


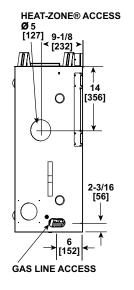
installation manual for all details and requirements before making a final design layout decision.

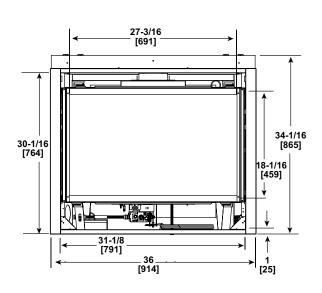
Please consult the manufacturer's

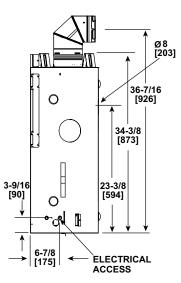
SL-5/5XDirect Vent Gas Fireplace

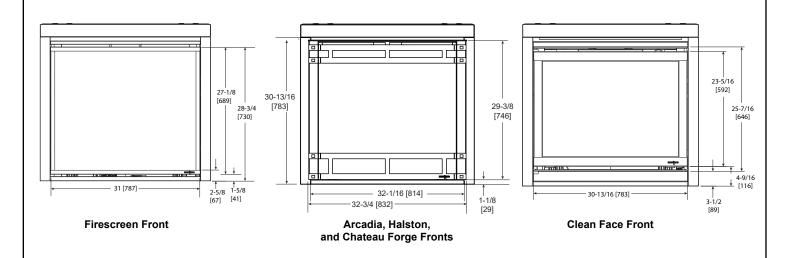
MODEL	FRONT WIDTH		BACK WIDTH		HEIGHT		DEPTH		GLASS SIZE
SL-5/5X	Actual	Framing	Actual	Framing	Actual	Framing	Actual	Framing	
	36 [913]	37 [940]	25-3/4 [653]	37 [940]	34-3/8 [873]	34-3/4 [882]	16-5/16 [415]	16-1/4 [413]	27-3/16 X 18-1/16 [691 x 459]









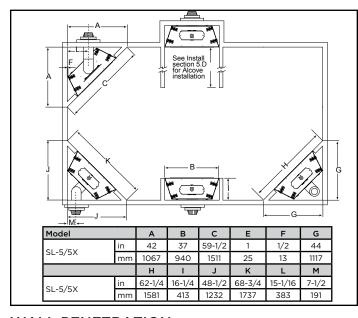


Specifications SL-5/5X

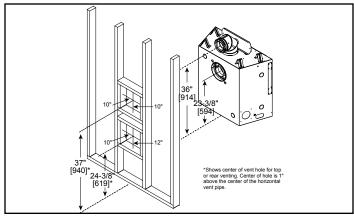
MINIMUM FIREPLACE CLEARANCES

AREA	TO COMBUSTIBLES (in inches)		
CLEARANCE TO CEILING	32 [51]		
COMBUSTIBLE/NON-COMBUSTIBLE FLOOR	0 [0]		
BEHIND APPLIANCE	1/2 [13]		
SIDES OF APPLIANCE	1/2 [13]		
FRONT OF APPLIANCE	36 [914]		

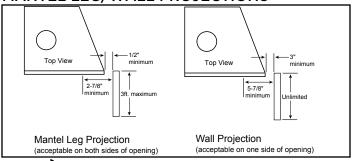
APPLIANCE LOCATION



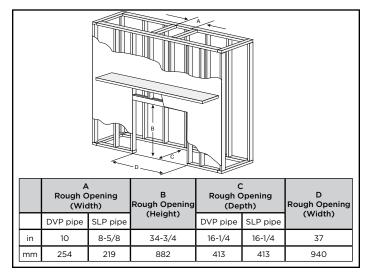
WALL PENETRATION



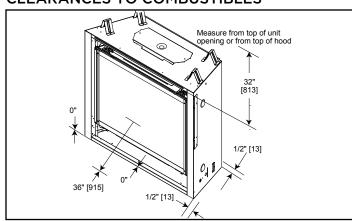
MANTEL LEG/WALL PROJECTIONS



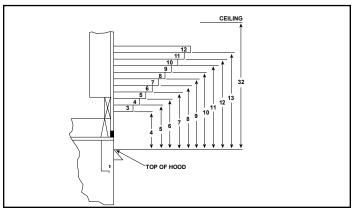
FRAMING DIMENSIONS



CLEARANCES TO COMBUSTIBLES



MANTEL PROJECTIONS



PRODUCT LISTING CODES					
US	ANSI Z21.88a-2014				
CAN	CSA 2.33a-M2014				
C UL US LISTED	UL307B				

Product information provided is not complete and is subject to change without notice. Product installation must adhere strictly to instructions accompanying product to avoid risk of fire and potential injury.

Additional information can be found online at www.heatnglo.com



